


## Through Fix Windows

Through Fix Windows are a cost effective and well proven means of providing light and ventilation for a wide variety of boats.

Through Fix Windows are suited to various hull thickness and the window if fixed directly into the superstructure or hull.

A variety of toughened glazing is available for the Through Fix Windows, ranging from 4mm Single pane to Double Glazed or Laminated units.



Outside View

There are a range of finishes available, from powder coating in a colour of your choice to a silver satin anodised finish or a combination of both.

With all Through Fixing frames, different trims are available as an optional extra, as are the fastenings.

## **Through Fix Window Types:**

- Fixed
- Sliding
- Half Drop
- Top Hung
- Hopper
- Multi Pane Fixed
- Multi Pane Slider
- Roof Light

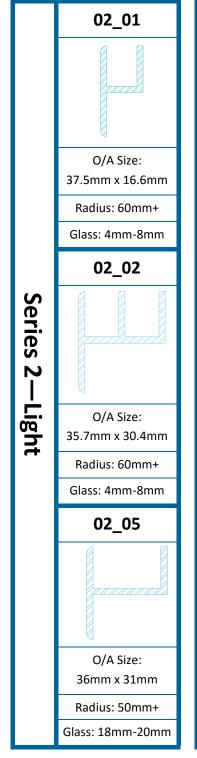
## **Key Points:**

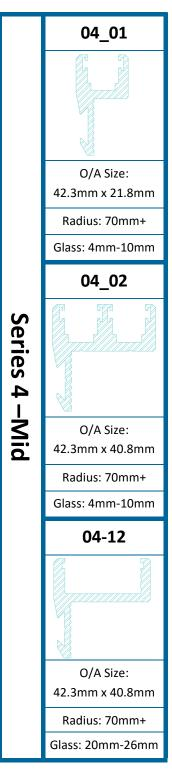
- Variety of Glazing Options
- Variety of Finishes Available
- Mitred or radius Corners
- Variety of available Radius





## Through Fix Window Frame Technical Data





	03_01	03_02
Series 3—Light		
	O/A Size:	O/A Size:
	39.5mm x 22.5mm Radius: 80mm+	39.5mm x 37.5mm Radius: 80mm+
	Glass: 4mm-8mm	Glass: 4mm-8mm
	05.04	05.00
Series 5—Light	05_01	05_02
	O/A Size: 39.5mm x 22.5mm	O/A Size: 39.5mm x 37.5mm
	Radius: 80mm+	Radius: 50mm+
	Glass: 4mm-8mm	Glass: 4mm-8mm
Series 8—Heavy	08_01	08_02
	O/A Size: 53mm x 29mm	O/A Size: 53mm x 55mm
	Radius: 90mm-110mm	Radius: 90mm-110mm
	Glass: 8mm-15mm	Glass: 8mm-15mm

Drawings and 3D models available on request.